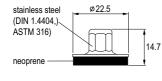


SDK2, **PDK2** Sealing Caps for Cladding Fastening

Product data

Dimensions

SDK2 sealing cap



General information

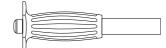
Compatible DX fasteners

X-ENP-19 L15

Base material thickness t_{II} ≥ 6 mm

Fastening tool

SW/SDK2 setting tool **SDK2** SW/PDK2 setting tool **PDK2**

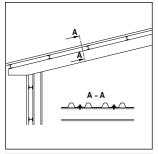


PDK2 sealing cap



Applications

Examples



Roof and wall cladding on single skin buildings

SDK2, stainless steel sealing cap for roof and wall cladding

Stainless steel cap not affected by atmospheric corrosion

Space under the cap isolated from the atmosphere

Neoprene washer insulates against contact corrosion and seals the space under the cap-off from the atmosphere Pressure on the washer seals the gap

between the sheet and the base steel

PDK2, plastic sealing cap for wall cladding

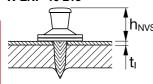
Corrosion protection

Fastening quality assurance

Fastening inspection

For detailed information on X-ENP-19 L15 please see the according product pages.

X-ENP-19 L15



 h_{NVS} Maximum thickness of single layer (type a):

 $t_{l. max} = 1.5 mm$

Total thickness of end overlap (type c):

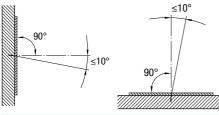
 $\Sigma t_{l, tot} \le 2.5 \, mm$

 $h_{NVS} = 8.2-9.8 \text{ mm}$

Note:

It has to be ensured, that the fastened sheet is properly compressed to the base material and no gap remains at fastening point location.

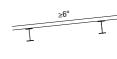
Installation



Position the DX tool so that nail inclination is limited to max. 10° from perpendicular to surface



Centre fastening in valley. 38 mm min. valley width



Minimum roof slope 6°

These are abbreviated instructions which may vary by application.

ALWAYS review/follow the instructions accompanying the product.